

MF 3000 Mass Flow of Solids



Compact and Economical Inline-Measurement – without Weighing

Application and Function

Our solid flow meter MF 3000 is designed for flow measurement in metallic pipes from a few kg/h to many t/h. The system is suitable for on-line measurements of powders, dust, pellets, and granular from 1 nm up to 2 cm in pneumatic or free fall condition.

The measurement principle of the MF 3000 is based upon the physical Doppler-Effect, whereas the sensor generates a uniform field in the microwave frequency range inside the pipe. These microwaves are being reflected by particles passing through the pipe. Calculation of frequency and amplitude changes allows for accurate determination of solid flow. Non-moving particles like dust accumulation are excluded from calculations.

Installation is simple and cost effective via a welded base, through which the sensor is screwed flush with the inside of the pipe. The sensor is connected to a DIN-rail mounted transmitter with 4...20 mA, RS232 and RS485 output. Calibration is easy with our MF – SMART software and a reference flow amount.



Benefits

- For pneumatic conveyors and freefalling processes
- IN-LINE measuring without weighing
- Easy installation and putting into work
- Contact less and integral measuring
- Inside flush fitting
- Adjustable sensitivity
- Long-term stable
- Robust, compact, abrasion-free
- DIN-Rail Transmitter with COM-Interface for direct Online-connection
- Galvanic separated RS485-Interface for PLC-Connection
- MF-Sensor supply for connections up to 1.200 m
- Limit alarm monitoring with alarm contact

Applications


MF 3000 is measuring in pneumatic transportations and free falling processes. The diameter of the product can be between 1 nm and 20mm. The changing of the moisture in the material can be up to 12%.

Materials:	Range of detection:
all dust, powders, granules, panels, threads	from kg/h to many t/h
also sticking or abrasive materials	
Industries:	
animal feed industry	metal production
building materials industry	pharmaceuticals
production of ceramics	pigment production
cement industry	plastic industry
chemical industry	production of rubber goods
detergent industry	recycling industry
engineering companies	synthetic materials
food industry	production of textiles
glass production	tobacco industry
	washing powder industry

Technical Datas

Process Data		Technical Data of sensor	
Measurement start free fall:	ca. 1 kg/h	Medium touched parts:	Stainl. steel 1.4571
Measur. start pneum. transport:	ca 1 kg/h		and PA 6.6
Max. pipe diameter:	DN 300	Process connecting:	welding flange
	(bigger diameter	Housing material:	Stainl. steel 1.4571
	on request)	Form of protection:	IP 65
Grain size:	1 Nanometer	Power supply:	max. 20mA
	up to 20 mm		
Moisture:	depending from	Electrical Data of evaluation unit:	
	the product	Construction:	DIN-Rail, 22,5mm
Pressure:	Up to 2 bar	Auxiliary energy:	24 V AC/DC,
	Option up to 6 bar	Power consumption:	3 W
Temperature:	-20 up to +95°C	Ambient temperature:	-10 up to +65°C
	Option up to+180°C	Form of protection:	IP 30
		Exit signal:	0/4-20 mA
			Max. 750 Ω
			0/2 - 10 Volt
		Interfaces:	RS 232, RS 485

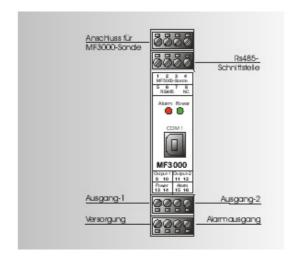
Type



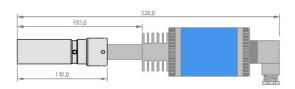
Putting into work

A base is welded onto the pipe. A 18 mm hole is drilled, the sensor is inserted flush with the inner diameter of the pipe. For commissioning and calibration a notebook with our MF-SMART software is needed. Calibration can be performed with either one or multiple reference flow amounts. The measurement value is output either analog or as digital signal. A serial COM interface is available at the front of the transmitter to connect a notebook computer and a RS485 interface for connection to a PLC system.

Transmitter



Sensor





Mütec Instruments GmbH Tel.:+49 (0) 4185-80 83-0 Mail: muetec@muetec.de
Bei den Kämpen 26 Fax:+49 (0) 4185-80 83-80 Web: www.muetec.de
D-21220 Seevetal-Ramelsloh